



By Shannon Temple and Tammy Lewis
ELA Core Plans
S&T Publications, LLC

www.elacoreplans.com


Copyright © 2015 S&T Publications, LLC Limited reproduction permission: For each ebook purchased, S&T Publications grants permission for only one teacher to make as many copies as needed for his or her classes. Reproduction by/for other teachers, classes, or for commercial use is strictly prohibited.

Literacy Center Poetry Fun!


Set up the center


- Print the poetry task cards on card stock, and cut them out. Or, print the pages and place them in page protectors.
- Place them in a folder, three ring binder, or basket. We recommend a three-ring binder.
- Copy the directions and frequently asked questions about the directions, and place them in a page protector. If you are using folders, you can tape these directions on the outside of the folder.
- You will need colored pencils or other art supplies at this center as well as notebook paper. For one of the poetry task cards, a thesaurus will be needed.
- Place white paper at the center for for students to use as they write their final drafts of poems. You may wish to display students' poetry on a board or wall in your room.
- The best thing about this center is that students can revisit the same cards and create different poems!

The Center in a Three-Ring Binder



Everything fits nicely in a binder!





Place the directions and these frequently asked questions in the front of the binder to help students understand what to do.


Poetry cards can be placed in page protectors and art supplies fit nicely in a three-holed folder.



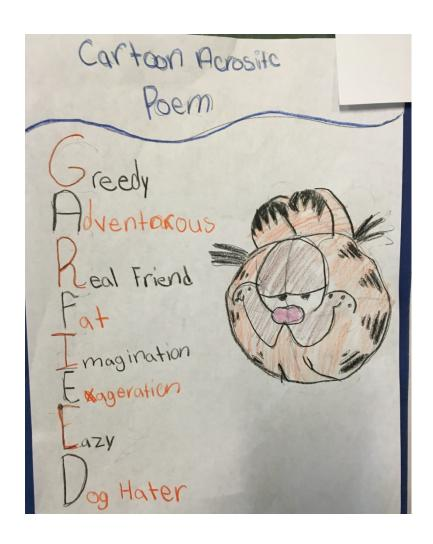
If using folders for your centers, place notebook paper and the poetry task cards inside. The cards can be printed on cardstock for durability.

- You may brainstorm and write a first draft on a sheet of paper before completing your final draft.
 Write your name on a sheet of notebook paper.
- Write the type of poem you will be writing at the top of the paper. (ex. Extended Metaphor Poem)
- 6. Write your poem on the paper. You may illustrate it if you wish.

 If more than two people are at this center, pair up and write a poem together. Then, share your poem with those in your group.



Student Poetry Sample Acrostic Poem



Poetry Fun



Directions

- Choose one poetry task card. If there is more than one person working in this center, each person will write his/her own poem.
- 2. Do not write on the card.
- 3. You may brainstorm on a sheet of paper before completing your rough draft.
- 4. Write your poem on the paper. Make sure it looks like a poem and not a paragraph. This will be your rough draft.
- When satisfied, write a final draft on white paper.
 Write the type of poem you will be writing at the top of the paper. (ex. Extended Metaphor Poem)
- 6. Write the title of your poem.
- 7. Illustrate or decorate it. Include the type of poem and title of poem on the final draft.
- 8. If time, make your illustration colorful.

Frequently Asked Questions About Directions

Q. If I am working with a partner, can we use the same poetry card?

A. Yes, you may both write the same type of poem; however, you should each write your own. For example, you may both choose to write a haiku, but you will each write your own original haiku, not the same one.

Q.Can I choose any of the poems that I want to write?

A. Yes, choose whichever one you want.

Q. How do I make sure my poem looks like a poem?

A. Write it "skinny" going down the middle of your page. Do not write it like a paragraph.

Q.Do I have to draw a picture to go with my poem?

A. The directions say to either illustrate **or** decorate it. This may mean making a colorful border.

Q.Do I have to write a rough draft?

A. Yes.

Q.What do I do if I finish early?

A. First, read over your work. Make sure your poem is complete and free of misspelled words. Take the time to make improvements in word choice. Make sure your final draft is neat, looks like a poem, and is illustrated or decorated. If there is still extra time, work on the early finisher work assigned by your teacher.

School Poem

Write a ten line poem about something to do with your school: the lunchroom, locker breaks, sports, field day, first period, science class, math class, etc. Your poem must include the following:

- an aabbccddee rhyme scheme
- at least one line that contains alliteration or onomatopoeia
- imagery

// || ||

П

| | | | | |

| | | | | |

| | | | | |

11 11

11

// ||

11

П

П

П

П

П

П

П

11

- one simile
- one metaphor
- personification and/or hyperbole or idiom

Extended Metaphor Poem

- 1. Create a metaphor.
- 2. List words that describe the second comparison in the metaphor.

Bat

down

3. Write your poem weaving in the words that you listed.

Step 3 Example:

П

П

П

П

| | | | |

П

П

П

П

П

П

П

П

П

П

11

Step 1 Example:

Our future is a vampire bat.

Step 2 Example:

blind fly swoop blood sucking black hangs upside

Create your own!
Can't think of a metaphor?
Try completing one of these:

Life is a _____. Love is a _____.

Our future is a vampire bat.
It hangs out there waiting for us to find it.
We are blind to what it holds for us.
It awaits us, calls to us, and we fly toward it.
We can never quite catch it; for once we think we reach it,

It becomes black and swoops away.
The future beckons us, bamboozles us, and taunts us,

And if we focus on it too much, It will suck the blood right out of today.

Lune

П

П

П

Ш

П

П

П

П

П

Ш

| | | | |

Ш

П

П

The lune is an American form of poetry similar to the Haiku. Lunes have three lines and follow a 3, 5, 3 or 5, 3, 5 pattern. One way of writing a lune is to count the syllables (5,3,5). Another way is to count the words (3,5,3). While Haiku do not rhyme, lunes can rhyme, but they don't have to.

Write three lunes about a topic of your choice. Follow the directions below when you write your lunes.

- In the first lune, count syllables. Use five syllables in the first line, three syllables in the second line, and five syllables in the third line.
- In the second lune, count words. Use three words in the first line, five words in the second line, and three words in line three.
- In the third lune, use whichever pattern you wish, but make it rhyme.

11

// || ||

П

ш

Ш

П

П

Ш

П

П

П

11

"

П

|| ||

Cinquain

Cinquain Poem Format

Line 1: a noun

Line 2: two adjectives to describe the noun in line one Line 3: three –ing verbs

Line 4: a phrase describing the noun in line one Line 5: a synonym for the noun in line one

Write a cinquain about a sport, holiday, or food that you enjoy. Illustrate your poem.

Diamante

Think of a subject and its opposite and then follow the following format:

П

П

П

П

П

П

П

П

First line: one word (subject)

11

"

| | | | |

П

П

П

// ||

П

П

11

- Second line: two adjectives describing the subject
- Third line: three words ending in -ing telling about the subject
- Fourth line: four words, the first two describe the subject and the last two describe its opposite
- Fifth line: three words ending in -ing telling about the opposite
- Sixth line: two adjectives describing the opposite
- Seventh line: one word (opposite from the first line)

Five Senses Poem

Step 1: Pick an emotion-love, fear, anger, happiness...
This poem will have six lines.

- 1. Tell what color the emotion is
 - 2. Tell what it sounds like
 - 3. Tell what it tastes like
 - 4. Tell what it smells like
 - 5. Tell what it looks like
 - 6. Tell how it makes you feel

Example

Jealousy

Jealousy is the color of green
It tastes like liquorice candy.
It smells like rotten fruit.
It looks like a never ending fire and it makes me feel unworthy.

Cartoon Acrostic Poem

Write an acrostic poem using the name of any cartoon character.

Use each letter in the name as the first letter of the line.

The lines must have something to do with the character.

This poem may or may not rhyme.

Example

11

П

П

П

11

Just in time and

Every day, he out

Runs the cat named Tom

Really outsmarting him

Yes! Every time!

Thesaurus Poem

- 1. Select a word.
- 2. List synonyms given in the thesaurus.
- 3. Using these words, create a poem around the concept or theme suggested by your collection.
- 4. You must use at least three of the synonyms, and your poem must have a controlling idea or image which is maintained throughout the poem.

Example

Fear

Fear controls me
It fills me with <u>concern.</u>
Anxiety becomes my meditation.

And my life is filled with

Dread.

Underlined words are ones found in thesaurus

П

П

П

П

| | | | | | | |

П

Preposition Poem

Title – This poem can be about anything.

This poem must be at least 10 lines.

Each line except the last line should begin with a preposition and end with a noun or pronoun.

List of some prepositions	
In	near
Over	on
Beside	past
Through	towards
At	from
Under	inside
Across	from
Around	up
Below	within

// ||

П

П

| | | | | |

П

ш

П

П

ш

П

П

П

П

П

11

П

11

My Pet
In the kitchen
inside the pantry
at the very back
behind the cans
under the rice
across from the bread
beside the crumbs
from the chips
around the edges
sits my pet mouse.

П

П

П

П

П

If I Were Poem

Complete the following pattern to write this poem:

If I were a ______,
I would ______.

I could ______.

I could _____

Example

If I were a bird
I would fly above my troubles.
I could forget my deadlines and trials.
I could find peace at last.
I could be free.

List Poem

Most of this poem is made up of a long list of things. There's a beginning and end to it, like in a story. These poems are usually funny.

// ||

П

П

| | | | | | | |

ш

11

// ||

Ш

П

// //

Example

Things that bug me
When people tap me to get my attention
People smacking
Complaining and whining
Flies that swarm around my head
Pouring a bowl of cereal then finding out there's no milk
Broken crayons
People who ruin the end of books and movies
Annoying commercials
And making lists like this one!

I Don't Understand Poem

Begin the poem with "I don't understand..." List three things you do not understand about the world or people. Name the thing you do not understand most of all. End the poem with an example of something you DO understand.

| | | | |

П

П

Example

I don't understand
Why people are mean to others
How people can say words that will never be forgotten
And why people cannot just be kind.
Because I do understand
That everyone is going through something
And everyone deserves kindness.

Weather Poem

You can write about a force in nature in the style of Sandburg by following the formula below:

Title: Form of Nature chosen

Line #1: Title + (how it arrives or begins as the animal would arrive)

Line #2: Tell what it does

11

| | | | |

П

| | | | | |

П

П

П

П

11

П

11

"

"

11

П

// || Line #3: And how it does it

Line #4: And where it is

Line #5: Tell how it leaves (as the animal would leave)

Other forces of nature to write a poem about: tornado, hurricane, flood, lightning, thunder, rain, snow, sleet

Fog
The fog comes
on little cat feet.

П

П

П

Ш

It sits looking over harbor and city on silent haunches and then moves on. - Carl Sandburg

Haiku

Haiku is a traditional form of Japanese poetry. **Haiku** poems consist of 3 lines. The first and last lines of a **Haiku** have 5 syllables, and the middle line has 7 syllables. The lines are about something in nature and rarely rhyme.

Example

Fall leaves, yellow red Float to the ground slowly To join the others.

Hip Hip Hooray! Literacy Centers for Middle School ELA!

Purchase our <u>complete Literacy Center resource</u>, and you will have all ten centers for your classroom! Use these during guided reading, to pull individuals or groups for writing instruction, or as early finisher work. Your students will love these centers! The best part is once you print everything and organize it, you will have it for each year that you teach!

