





Teaching Unit Double Dutch Sharon M. Draper

By Tammy D. Sutherland and Shannon B. Temple www.elacoreplans.com

Copyright © 2008 S&T Publications, LLC second edition

Limited reproduction permission: For each textbook purchased, S&T Publications grants permission for only one teacher to make as many copies as needed for his or her classes. Reproduction by/for other teachers, classes, or for commercial use is strictly prohibited.

Order number LS0710 S&T Publications, LLC

Double Dutch Novel Unit

Table of Contents

Chapter 1: Lead/Grabber, Meet the Characters .6 Chapter 2: Readers' Theater .7 Chapter 3: Conflict .8 Chapter 4: Jump Rope Chant .9 Chapter 5: Making Inferences and Drawing Conclusions .10 Chapter 6: Allusion, Discussion .11 Chapter 6: Allusion, Discussion .12 Chapter 7: Point of View .12 Chapter 8: Theme .13 Test on Chapters 1-8 .14 Chapter 9: Tone .16 Chapter 9: Tone .16 Chapter 10: The Threatening Tollivers .17 Chapter 11: Creating Realistic Characters .18 Chapter 12: Characterization .19 Chapter 13: Writing Opportunity .20 Chapter 14: Foreshadowing, Discussion .21 Chapter 15: Situational Irony .22 Chapter 16: Writing Opportunity: News Report .23 Chapter 17: Brainstorming Predictions .24 Test on Chapters 9-17 .25 Chapter 20: Predictions .29 Chapter 21: Writing Opportunity: Comic Strip .30 Chapter 22: Compare/Contrast .32 Cha	Chapter Titles	4
Chapter 3: Conflict 8 Chapter 4: Jump Rope Chant. 9 Chapter 5: Making Inferences and Drawing Conclusions. 10 Chapter 6: Allusion, Discussion. 11 Chapter 7: Point of View. 12 Chapter 8: Theme. 13 Ifest on Chapters 1-8. 14 Chapter 9: Tone. 16 Chapter 10: The Threatening Tollivers. 17 Chapter 11: Creating Realistic Characters. 18 Chapter 12: Characterization. 19 Chapter 13: Writing Opportunity. 20 Chapter 14: Foreshadowing, Discussion. 21 Chapter 15: Situational Irony. 22 Chapter 16: Writing Opportunity: News Report. 23 Chapter 17: Brainstorning Predictions. 24 Test on Chapters 9-17. 25 Chapter 19: Randy's Missing Father. 28 Chapter 20: Predictions. 29 Chapter 21: Writing Opportunity: Comic Strip. 30 Chapter 22: Compare/Contrast. 32 Chapter 23: Punctuation Lesson, Figurative Language. 33 Chapter 25: Stated Theme. 35 Chapter 25: Stated Theme. 36	Chapter 1: Lead/Grabber, Meet the Characters	6
Chapter 4: Jump Rope Chant. 9 Chapter 5: Making Inferences and Drawing Conclusions. 10 Chapter 6: Allusion, Discussion. 11 Chapter 7: Point of View. 12 Chapter 8: Theme. 13 Test on Chapters 1-8. 14 Chapter 9: Tone. 16 Chapter 10: The Threatening Tollivers. 17 Chapter 11: Creating Realistic Characters. 18 Chapter 12: Characterization. 19 Chapter 13: Writing Opportunity. 20 Chapter 14: Foreshadowing, Discussion. 21 Chapter 15: Situational Irony. 22 Chapter 16: Writing Opportunity: News Report. 23 Chapter 17: Brainstorming Predictions. 24 Test on Chapters 9-17. 25 Chapter 19: Randy's Missing Father 28 Chapter 20: Predictions. 29 Chapter 21: Writing Opportunity: Comic Strip. 30 Chapter 22: Compare/Contrast. 32 Chapter 23: Punctuation Lesson, Figurative Language. 33 Chapter 24: Discussion, Research Opportunity. 34 Chapter 25: Stated Theme. 35 Character Analysis. 36<	Chapter 2: Readers' Theater	7
Chapter 5: Making Inferences and Drawing Conclusions. 10 Chapter 6: Allusion, Discussion. 11 Chapter 7: Point of View. 12 Chapter 8: Theme. 13 Test on Chapters 1-8. 14 Chapter 9: Tone. 16 Chapter 10: The Threatening Tollivers. 17 Chapter 11: Creating Realistic Characters. 18 Chapter 12: Characterization. 19 Chapter 13: Writing Opportunity. 20 Chapter 14: Foreshadowing, Discussion. 21 Chapter 15: Situational Irony. 22 Chapter 16: Writing Opportunity: News Report. 23 Chapter 17: Brainstorming Predictions. 24 Test on Chapters 9-17. 25 Chapter 19: Randy's Missing Father. 28 Chapter 20: Predictions. 29 Chapter 21: Writing Opportunity: Comic Strip. 30 Chapter 22: Compare/Contrast. 32 Chapter 23: Punctuation Lesson, Figurative Language. 33 Chapter 24: Discussion, Research Opportunity. 34 Chapter 25: Stated Theme. 35 Chapter 25: Stated Theme. 36 Chapter 25: Stated Theme. <	Chapter 3: Conflict	8
Chapter 6: Allusion, Discussion. 11 Chapter 7: Point of View. 12 Chapter 8: Theme. 13 Test on Chapters 1-8. 14 Chapter 9: Tone. 16 Chapter 10: The Threatening Tollivers. 17 Chapter 11: Creating Realistic Characters. 18 Chapter 12: Characterization. 19 Chapter 13: Writing Opportunity. 20 Chapter 14: Foreshadowing, Discussion. 21 Chapter 15: Situational Irony. 22 Chapter 16: Writing Opportunity: News Report. 23 Chapter 17: Brainstorming Predictions. 24 Test on Chapters 9-17. 25 Chapter 19: Randy's Missing Father. 28 Chapter 20: Predictions. 29 Chapter 21: Writing Opportunity: Comic Strip. 30 Chapter 22: Compare/Contrast. 32 Chapter 23: Punctuation Lesson, Figurative Language. 33 Chapter 24: Discussion, Research Opportunity. 34 Chapter 25: Stated Theme. 35 Chapter 25: Stated Theme. 35 Character Analysis. 36 Final Test. 37	Chapter 4: Jump Rope Chant	9
Chapter 7: Point of View 12 Chapter 8: Theme 13 Test on Chapters 1-8 14 Chapter 9: Tone 16 Chapter 10: The Threatening Tollivers 17 Chapter 11: Creating Realistic Characters 18 Chapter 12: Characterization 19 Chapter 13: Writing Opportunity 20 Chapter 14: Foreshadowing, Discussion 21 Chapter 15: Situational Irony 22 Chapter 16: Writing Opportunity: News Report 23 Chapter 17: Brainstorming Predictions 24 Test on Chapters 9-17 25 Chapter 19: Randy's Missing Father 28 Chapter 20: Predictions 29 Chapter 21: Writing Opportunity: Comic Strip 30 Chapter 22: Compare/Contrast 32 Chapter 23: Punctuation Lesson, Figurative Language 33 Chapter 24: Discussion, Research Opportunity 34 Chapter 25: Stated Theme 35 Character Analysis 36 Final Test 37	Chapter 5: Making Inferences and Drawing Conclusions	10
Chapter 8: Theme. 13 Test on Chapters 1-8. 14 Chapter 9: Tone. 16 Chapter 10: The Threatening Tollivers. 17 Chapter 11: Creating Realistic Characters. 18 Chapter 12: Characterization. 19 Chapter 13: Writing Opportunity. 20 Chapter 14: Foreshadowing, Discussion. 21 Chapter 15: Situational Irony. 22 Chapter 16: Writing Opportunity: News Report. 23 Chapter 17: Brainstorming Predictions. 24 Test on Chapters 9-17. 25 Chapter 19: Randy's Missing Father. 28 Chapter 20: Predictions. 29 Chapter 21: Writing Opportunity: Comic Strip. 30 Chapter 22: Compare/Contrast. 32 Chapter 23: Punctuation Lesson, Figurative Language. 33 Chapter 24: Discussion, Research Opportunity. 34 Chapter 25: Stated Theme. 35 Chapter 25: Stated Theme. 36 Chapter 27: Stated Theme. 36 Chapter 28: Stated Theme. 36 Chapter 29: Stated Theme. 36 Chapter 29: Stated Theme. 36	Chapter 6: Allusion, Discussion	11
Test on Chapters 1-8. 14 Chapter 9: Tone. 16 Chapter 10: The Threatening Tollivers. 17 Chapter 11: Creating Realistic Characters. 18 Chapter 12: Characterization. 19 Chapter 13: Writing Opportunity 20 Chapter 14: Foreshadowing, Discussion. 21 Chapter 15: Situational Irony. 22 Chapter 16: Writing Opportunity: News Report. 23 Chapter 17: Brainstorming Predictions. 24 Test on Chapters 9-17. 25 Chapter 19: Randy's Missing Father 28 Chapter 20: Predictions. 29 Chapter 21: Writing Opportunity: Comic Strip. 30 Chapter 22: Compare/Contrast. 32 Chapter 23: Punctuation Lesson, Figurative Language. 33 Chapter 24: Discussion, Research Opportunity. 34 Chapter 25: Stated Theme. 35 Character Analysis. 36 Final Test. 37	Chapter 7: Point of View	12
Chapter 9: Tone. 16 Chapter 10: The Threatening Tollivers. 17 Chapter 11: Creating Realistic Characters. 18 Chapter 12: Characterization. 19 Chapter 13: Writing Opportunity. 20 Chapter 14: Foreshadowing, Discussion 21 Chapter 15: Situational Irony. 22 Chapter 16: Writing Opportunity: News Report. 23 Chapter 17: Brainstorming Predictions. 24 Test on Chapters 9-17. 25 Chapter 19: Randy's Missing Father. 28 Chapter 20: Predictions. 29 Chapters 21: Writing Opportunity: Comic Strip. 30 Chapter 22: Compare/Contrast. 32 Chapter 23: Punctuation Lesson, Figurative Language. 33 Chapter 24: Discussion, Research Opportunity. 34 Chapter 25: Stated Theme. 35 Character Analysis. 36 Final Test. 37	Chapter 8: Theme	13
Chapter 10: The Threatening Tollivers .17 Chapter 11: Creating Realistic Characters .18 Chapter 12: Characterization .19 Chapter 13: Writing Opportunity .20 Chapter 14: Foreshadowing, Discussion .21 Chapter 15: Situational Irony .22 Chapter 16: Writing Opportunity: News Report .23 Chapter 17: Brainstorming Predictions .24 Test on Chapters 9-17 .25 Chapter 19: Randy's Missing Father .28 Chapter 20: Predictions .29 Chapters 21: Writing Opportunity: Comic Strip .30 Chapter 22: Compare/Contrast .32 Chapter 23: Punctuation Lesson, Figurative Language .33 Chapter 24: Discussion, Research Opportunity .34 Chapter 25: Stated Theme .35 Character Analysis .36 Final Test .37	Test on Chapters 1-8	14
Chapter 11: Creating Realistic Characters 18 Chapter 12: Characterization 19 Chapter 13: Writing Opportunity 20 Chapter 14: Foreshadowing, Discussion 21 Chapter 15: Situational Irony 22 Chapter 16: Writing Opportunity: News Report 23 Chapter 17: Brainstorming Predictions 24 Test on Chapters 9-17 25 Chapter 19: Randy's Missing Father 28 Chapter 20: Predictions 29 Chapters 21: Writing Opportunity: Comic Strip 30 Chapter 22: Compare/Contrast 32 Chapter 23: Punctuation Lesson, Figurative Language 33 Chapter 24: Discussion, Research Opportunity 34 Chapter 25: Stated Theme 35 Character Analysis 36 Final Test 37	Chapter 9: Tone	16
Chapter 12: Characterization	Chapter 10: The Threatening Tollivers	17
Chapter 13: Writing Opportunity 20 Chapter 14: Foreshadowing, Discussion 21 Chapter 15: Situational Irony 22 Chapter 16: Writing Opportunity: News Report 23 Chapter 17: Brainstorming Predictions 24 Test on Chapters 9-17 25 Chapter 19: Randy's Missing Father 28 Chapter 20: Predictions 29 Chapters 21: Writing Opportunity: Comic Strip 30 Chapter 22: Compare/Contrast 32 Chapter 23: Punctuation Lesson, Figurative Language 33 Chapter 24: Discussion, Research Opportunity 34 Chapter 25: Stated Theme 35 Character Analysis 36 Final Test 37	Chapter 11: Creating Realistic Characters	18
Chapter 14: Foreshadowing, Discussion. .21 Chapter 15: Situational Irony. .22 Chapter 16: Writing Opportunity: News Report. .23 Chapter 17: Brainstorming Predictions. .24 Test on Chapters 9-17. .25 Chapter 19: Randy's Missing Father. .28 Chapter 20: Predictions. .29 Chapters 21: Writing Opportunity: Comic Strip. .30 Chapter 22: Compare/Contrast. .32 Chapter 23: Punctuation Lesson, Figurative Language. .33 Chapter 24: Discussion, Research Opportunity. .34 Chapter 25: Stated Theme. .35 Character Analysis. .36 Final Test. .37	Chapter 12: Characterization	19
Chapter 15: Situational Irony 22 Chapter 16: Writing Opportunity: News Report 23 Chapter 17: Brainstorming Predictions 24 Test on Chapters 9-17 25 Chapter 19: Randy's Missing Father 28 Chapter 20: Predictions 29 Chapters 21: Writing Opportunity: Comic Strip 30 Chapter 22: Compare/Contrast 32 Chapter 23: Punctuation Lesson, Figurative Language 33 Chapter 24: Discussion, Research Opportunity 34 Chapter 25: Stated Theme 35 Character Analysis 36 Final Test 37	Chapter 13: Writing Opportunity	20
Chapter 16: Writing Opportunity: News Report 23 Chapter 17: Brainstorming Predictions 24 Test on Chapters 9-17 25 Chapter 19: Randy's Missing Father 28 Chapter 20: Predictions 29 Chapters 21: Writing Opportunity: Comic Strip 30 Chapter 22: Compare/Contrast 32 Chapter 23: Punctuation Lesson, Figurative Language 33 Chapter 24: Discussion, Research Opportunity 34 Chapter 25: Stated Theme 35 Character Analysis 36 Final Test 37	Chapter 14: Foreshadowing, Discussion	21
Chapter 17: Brainstorming Predictions	Chapter 15: Situational Irony	22
Test on Chapters 9-17	Chapter 16: Writing Opportunity: News Report	23
Chapter 19: Randy's Missing Father	Chapter 17: Brainstorming Predictions	24
Chapter 20: Predictions	Test on Chapters 9-17	25
Chapters 21: Writing Opportunity: Comic Strip	Chapter 19: Randy's Missing Father	28
Chapter 22: Compare/Contrast	Chapter 20: Predictions	29
Chapter 23: Punctuation Lesson, Figurative Language	Chapters 21: Writing Opportunity: Comic Strip	30
Chapter 24: Discussion, Research Opportunity	Chapter 22: Compare/Contrast	32
Chapter 25: Stated Theme	Chapter 23: Punctuation Lesson, Figurative Language	33
Chapter 25: Stated Theme	Chapter 24: Discussion, Research Opportunity	34
Final Test37		
Final Test37	Character Analysis	36
Writing Prompts40		
	Writing Prompts	40
Book Review41	Book Review	41

Double Dutch

Chapter Title Analysis
The chapters in this novel do not have titles. As you read the novel, complete the following chart.

Chapter #	Chapter title	Why is this title effective for this charter?
Chapter #	Chapter title	Why is this title effective for this chapter?
1		
2		
3		
4		
5		
6		
7		
8		
9		
10		
11		
12		
13		
14		
15		
16		
17		
18		
19		
L	l .	

Chapter #	Chapter title	Why is this title effective for this chapter?
20		
21		
22		
23		
24		
25		
26		

Double Dutch One

Name	_ Date
Lead/Grabber	
The lead or "grabber" of a novel should have better leads than others. Let's take Reread the first paragraph of the nove	
 What type of grabber/lead does t 	the author choose to use?
2. Is this grabber effective?	
List some of the questions that com	ne to mind after reading this first paragraph.

Meet the Characters.

In this first chapter, we are introduced to the Tolliver twins, Delia, Charlene, Yolanda, Miss Benson, and Randy. Let's take a closer look at some of them. Complete the following chart for each of the following characters.

	Delia	Yolanda	Miss Benson	Randy
Two facts that you				
have learned about				
this person				
Two descriptive				
words that seem right				
for this person				
One or two quotes				
from the story so far				
that help show this				
character's				
personality				

Double Dutch Two Readers' Theater

Students build fluency through reading out loud, and at the middle school level, what better way to allow this than with readers' theater! Chapter two of *Double Dutch* is perfect for this activity because the parts are already written out on pages thirteen through eighteen.

If you want to get your students' attention, read the beginning of this chapter with a monotone voice until they stop you and ask you why you are doing this. Tell them that when reading aloud, you should always read with expression. Next, read the same section with expression, changing your voice to match each character.

There are a couple of ways to do readers' theater. I will outline these options below.

- Option one is to have a whole class reading. This way, particular parts are not assigned. Whoever is in desk one reads the first line, the student in desk two reads the second line, and so on until all parts are read. There are forty-eight lines to be read, so you will have to have students read more than one part. Before starting, allow the students to find the part that they will read and read it to themselves silently. Tell them that there are a few hard words and that they should raise their hands if they need help pronouncing one before you begin. That way, you can discreetly go to a child's desk to help him/her with the word. Also, this makes all students feel comfortable with reading out loud.
- Option two is to divide your class into groups. There are four speaking parts, so groups of three or four would be ideal. If you have to put three in a group, just have one person read two parts. After assigning parts in each group, allow some quiet time before beginning so that students can read over their parts and ask for help with words they may not know how to pronounce. Encourage them to read with expression! Have the groups read through the script. If a group finishes early, have them read it again. Once each group has read through the script once, stop the class. If you want, you could randomly pick one group to perform for the class.

Most students greatly enjoy readers' theater. The key is making sure they feel comfortable with the part that they will be reading. If you have struggling readers, you may want to give them the script the day before the reading and let them practice reading it at home. Have fun!

Double Dutch Three

Name	Date

There are two types of conflict: internal and external.

An <u>internal conflict</u> is a conflict that a character has within him/herself. (man vs. himself) An <u>external conflict</u> is a conflict that a character has with someone or something else (man vs. man, man vs. nature, man vs. society, etc.)

Complete the following chart to help you analyze the conflicts the following characters face.

Character	Text	Summary of conflict	Type of conflict
Delia	Delia, however, felt every class was a struggle and was beginning to feel overwhelmed with the amount of work the teachers were requiring		
Yolanda	Delia figured that Yolanda lied because the truth about her life just wasn't very pretty. Yo Yo's father was loud and demanding and her mother always seemed to have either a cigarette or a drink in her hand when she came to the door.		
Randy	But there was some stuff he couldn't tell Delia or anybody elsestuff like he didn't know where his dad was. He was getting really worried.		

Double Dutch Four

Date

Name

Writing Opportunity ~ A Jump Rope Chant Rhyme scheme - In poetry a rhyme scheme is the pattern in which rhyme sounds occur in a stanza. You can find the rhyme schemes by assigning the same letter of the alphabet to each similar sound in the stanza. The pattern could look like this: <i>ababbcbcc</i> . This would mean lines one and three rhyme, lines two, four, five, and seven rhyme, and lines eight and nine rhyme.		
Return to page the	hirty-five, and find the jump rope chant that Yolanda chanted as she jumped.	
What is the rhyme so	cheme of this jump rope chant?	
Finish the last line of	the poem. Make sure you follow the rhyme scheme.	
one about Yolanda	rn jump rope chant. The one in chapter four is about Delia and Randy. Write and her lies and exaggerations. Use the same rhyme scheme as the one used book, and make sure the poem has a beat or rhythm. Make your chant at least	

Double Dutch Five

Name	Date
Making Inferences and Drawing Conclusions	

Whenever we read something, we are constantly making inferences and drawing conclusions. When you infer something, you figure it out. We do this based on what we already know from our prior knowledge or what we learn from the text.

We can infer that Delia likes Randy. The author does not come out and tell us this, but we figure it out based on the way Delia acts and her thoughts. We infer this. Complete the following chart to find the passages that help us to infer that Delia likes Randy.

Passage	Page #	Explain why this supports Delia liking Randy.

Original Figurative Language

Throughout this novel, Sharon Draper uses fresh figurative language that has not been overused. Original figurative language compares two things that are different in enough ways so that their similarities, when pointed out, are interesting, unique, and/or surprising.

Look at the following examples of figurative language from this chapter.

- The tension in the small gym sizzled like dangling electric lines hot and fiery.(simile)
- Misty's strong brown legs darted in and out of the ropes as they turned so fast they were spinning shadows. (metaphor)
- The buzzer sounded like a sheep in pain. (simile)

Try writing your own original example of figurative language. Explain how although different, the two things you compare also have interesting, unique, and/or surprising similarities.

Even though he was often out of town, when Randy's dad had come to a couple of the team's Double Dutch events, Randy had beamed like a lightning bug.

Try rewriting this simile:	Randy had beamed like	
----------------------------	-----------------------	--

Double Dutch Six

Name	Date
An <u>allusion</u> is a reference to a person, a husually expect the readers to recognize an	istorical event, or a fictional character or story. Writers allusion.
There is an allusion on page fifty –two. "Lo The novel <i>Lord of the Flies</i> that Delia and her future allusions in this novel.	ook at what Hitler did," she offered. class are reading is also an allusion. Be on the lookout for
Discussion 1. "Sometimes the best way to destroy a agree with Mrs. Parks' statement? W	n enemy is by making friends with him." (page 52) Do you ny or why not?
Why do you think that Tabu and Titan can support your opinion.	act the way that they do? Find a passage from the text that

Double Dutch Seven

Devell
Name Date
 Point of view is the relationship of the narrator or storyteller to the story. In a story with <u>first person point of view</u>, the story is told by one of the characters, referred to as "I". In a story with a <u>limited third-person point of view</u>, an unseen narrator is telling the story, and this narrator reveals the thoughts of only one character, and refers to that character as "he" or "she". In a story with an <u>omniscient point of view</u>, an unseen narrator is telling the story, and the narrator reveals the thoughts of several characters.
Let's examine the point of view in this novel. Go back and look at chapters one through seven, and complete the following questions.
Who is telling the story?
Is the point of view
o First person (A character is telling the story.)
o Third-person limited (An unseen narrator, not a character, is telling the story and this
narrator reveals the thoughts and feelings of only one character.)
o Third person omniscient (An unseen narrator- not a character- is telling the story and this
narrator reveals the thoughts and feelings of several characters.
Choose and write some words and phrases that helped you to figure out the point of view of this novel.
Why is this point of view a good one for this story?

Double Dutch Eight

Name	Date	
Theme: the story's central message; a life lesson		

Some things to remember about theme are:

- Theme is what the author wants you to remember most.
- Occasionally the theme is stated directly in the novel/passage.
- Most often, the theme is unstated and is revealed to the reader gradually throughout the novel/passage.
- Theme is written as a statement, not just a word.
- There can be more than one theme in a novel.
- Different readers can have completely different theme statements. This is fine as long as each reader can support his/her idea with evidence from the novel/passage.

Reread the following passage from page sixty-four.

As Delia and Yolanda turned the ropes while Misty and Charlene did the doubles routine, Delia watched Misty closely and admired her even more. **Nothing is really as it seems**, she thought as the ropes twisted in her hands.

The bolded part of this passage is one theme of this novel so far. Complete the following chart to show how this theme relates to several of the characters.

Character	How "Nothing is really as it seems" fits this character.
Delia	
Randy	
Miety	
Misty	
Miss Benson	
Yolanda	

Can you think of another theme statement that would fit this novel so far?

Double Dutch Test on Chapters One - Eight

Name	e		Date
_			
1.		cannot	•
		jump	
		read	
		write	
	d.	see well	
2.		is on the	team.
	a.	cheer	
		jump rope	
	c.	basketball	
	d.	volleyball	
3.	Doub	le Dutch is told from the _	point of view.
	a.	first person	
	b.	second person	
	c.	third person limited	
	d.	third person omniscient	
4.	Which	h of the following characte	ers has been left alone at home for weeks?
	a.	Tabu	
	b.	Delia	
	c.	Yolanda	
	d.	Randy	
5.	What	is the tone on page 23 for	the following passage: "Dude musta robbed a bank – spent all of
			e candy!" Delia laughed as she sipped her juice.
		sarcastic and humorous	canay. Dema tanginea as site sippea nei juice.
		melancholy and serious	
		anxious and suspenseful	
		critical and stern	
	u.	critical and stern	
6.		da has a habit of	·
		chewing her finger nails	
		telling on people	
		walking around with unt	tied shoelaces
	d.	stretching the truth	
	Your	brain is noodle soup when	it comes to boys.
7.	What	type of figurative languag	ge is used in this passage?
	a.	simile	
	b.	metaphor	
		idiom	
		personification	

It was the test. It was rumbling down the road like a runaway truck and she was standing helpless, directly in its path. 8. Which is being compared in this passage? a. truck and the road b. Delia and a truck c. the road and a path d. the test and a truck 9. Delia is proud of her a. memory b. reading ability c. hair cut d. sense of style 10. Delia's coach is ______. a. Randy b. Miss Benson c. Mistv d. Bomani 11. To continue to be eligible for her team, Delia must ______. a. pass the state proficiency test

- - b. learn to jump faster
 - c. pass her math test
 - d. earn all As

As she sat down, Yolanda muttered loud enough for Randy to hear, "At least I got a mama!" Randy's smile faded. He tried to hide it, but Delia could see the hurt look on his face.

- 12. What type of conflict is Randy having in this passage?
 - a. internal
 - b. external
 - c. both a and b
 - d. neither a nor b

They glared at Charlene and Delia as they pushed through the crowded hallway. With his shoulder, Titan pushed Delia against the lockers and Tabu knocked Charlene out of the way...

- 13. Which of the following best describes the conflict in this passage?
 - a. Titan is nervous in the new school.
 - b. Charlene struggles with being clumsy.
 - c. Delia and Charlene are being bullied by Titan and Tabu.
 - d. Tabu and Titan are angry at each other.
- 14. What type of conflict is in the passage provided for number thirteen?
 - a. internal
- b. external c. both
- d. neither
- 15. Which of the following is the best theme at this point in the novel?
 - a. Double Dutch is a great sport.
 - b. Things are not always as they seem.
 - c. Delia has a secret.
 - d. Bullies are everywhere.

Double Dutch Test on Chapters One – Eight Answer Key

Number	Answer	
1	В	
2	В	
3	D	
4	D	
5	Α	
6	D	
7	В	
8	D	
9	Α	
10	D	
11	Α	
12	Α	
13	С	
14	В	
15	В	

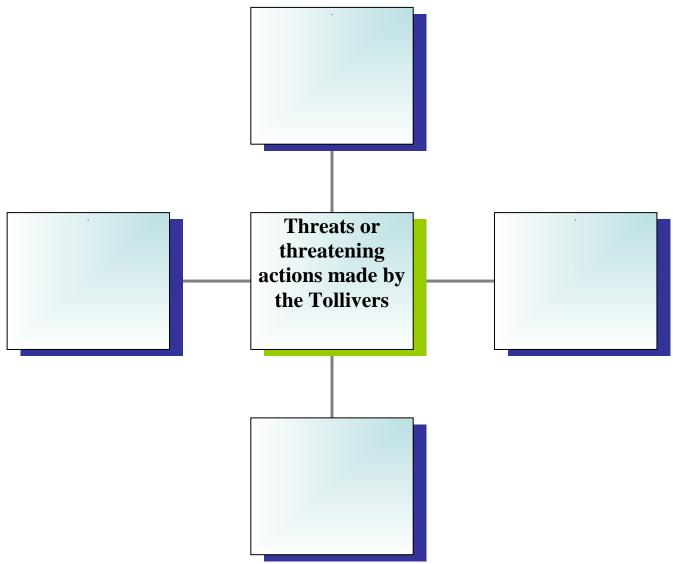
Double Dutch Nine

Name	Date
Tone	
Tone: the attitude that a writer takes toward the	audience, a subject, or a character
So far, the overall tone of this novel is suspenseful however, the tone changes. Write a few words that Randy and his conflict in this novel.	
Words to describe the tone in chapter nine:	
What words describe the tone of the project ab	out Martians abducting students to dissect?
Discussion: What do you think Randy should do? Pretend that you are Randy's friend. Write a shon the role of Delia, and write a letter giving him Dear Randy,	nort letter to him giving him some advice. Or, take m advice that you think she would give.

Double Dutch Ten

Name	Date

Are the Tolliver twins really a threat? Look back through chapters one through ten for verbal threats or actions that seem threatening. Complete the following diagram to analyze the Tolliver twins and whether or not they are really a threat.



In this chapter, Tabu smiles. Do you think this means that the twins are not as they seem? Could this mean that despite their actions they are not a threat? Explain your answer.

Double Dutch Eleven

Eleven		
Name Date		
Creating Realistic Characters Sharon Draper introduces many of the characters in this novel with short, precise descriptions. She not only describes the physical appearance, but she brings the characters to life by including little mannerisms or personality traits. Reread the following short descriptions that Draper writes:		
Page 2 – Find the passage that begins: <i>Titan and Tabu -tall and impressive-looking</i> List some of the details included in the author's description of Titan and Tabu that make them come to life.		
Page 4 – Find the passage that begins: <i>Miss Benson was very young – just out of college</i> List some of the details that the author includes about Miss Benson that make her come to life.		
In chapter eleven, we meet a new character, Mr. Clifford. Even though Mr. Clifford is a minor character, Sharon Draper does not let us down with his description. Page 89 - Mr. Clifford, a skinny, wrinkled man with a cigar stuck in one corner of his mouth and glasses perched on the end of his nose, eyed Randy suspiciously.		
Write your own character sketch. Create a character for this novel, one of Randy's relatives, or a teacher or principal. Like Sharon Draper, try to include details and mannerisms so that the reader can picture this person.		

Double Dutch Twelve

	welve
Name	Date
adjectives that describe how Randy seems to	hapter. On the following chart, make a list of others. Next to each adjective, write a word that alues. This way we can examine him from the
Randy's Outside (adjectives)	Randy on the inside (his inner emotions, thoughts, and/or values)
Predict 1. Do you think that Randy will tell Deli	a about his father?

S&T Publications, LLC ©2008

2. Do you ever think Delia will tell Randy about her secret?

Double Dutch Thirteen

Name Date
Writing Opportunity
In this chapter, we read the project written by Delia and her group. Write your own script about
Martians coming to take over your classroom. You can make up your own characters. If needed,
add stage directions in parenthesis. Use this sheet to plan your script.
Characters (Name and description of personality)
Setting
Plot (Main Events and Resolution)
o Main Event 1
o Main Event 2
O Widii Event 2
o Main Event 3
o Resolution

Double Dutch Fourteen

Foreshadowing
Foreshadowing is when the author gives the reader a hint of something that is going to happen
before it actually happens. Foreshadowing is used to build suspense or create anxiety.
In this chapter, it seems as if a tornado hits the school out of nowhere. However, there were clues that led up to this. Go back and look at page 106 in chapter thirteen. Find the foreshadowing on that page.
Find the foreshadowing in chapter fourteen.
Discussion : What is your reaction to Tabu and Titan's project? What truth did they reveal about
themselves?
Where do you think the Tolliver twins have gone?
Is the tornado an internal or external conflict? Explain.

Double Dutch Fifteen

Name_____


Name	Date
<u>Situational irony</u> occurs when what actually happens in a situation is the opposite of what we expect. Situational irony results from recognizing the oddness or unfairness of a given situation. Often, situational irony gives the reader a feeling of surprise or unfairness	
and during his flight, the plane crashes	plane all of his life finally has the courage to do it, s. receives a year's supply of chocolate on the same
Come up with your own example of situat	ional irony.
What is ironic about the timing of the torn	nado? Explain why this is ironic.
What else is ironic about the tornado? Ex	xplain why this is situational irony.
Why is it ironic that Titan saves YoYo?	

Double Dutch Sixteen

Name		Date	
	News Report		

Pretend that you are a news reporter reporting on the tornado that hit the school. Create a headline and write the report. Read the following information on writing a news report before you start.

- o A news report is based on facts. Do not include your opinions.
- o The first paragraph contains the most important information: Who? What? When? Where and How?
- o A news report is arranged in an "inverted pyramid" style. This means that the facts are arranged from most important to least important.



Answer these questions in the lead of your news report:

- 1. Who is it about?
- 2. What happened?
- 3. When did it happen?
- 4. Where did it happen?
- 5. Why did it happen?
- 6. How did things end up?

You can quote things that the characters said about the tornado. Make sure you introduce these quotes by identifying the person who said it, and make sure that you use quotation marks.

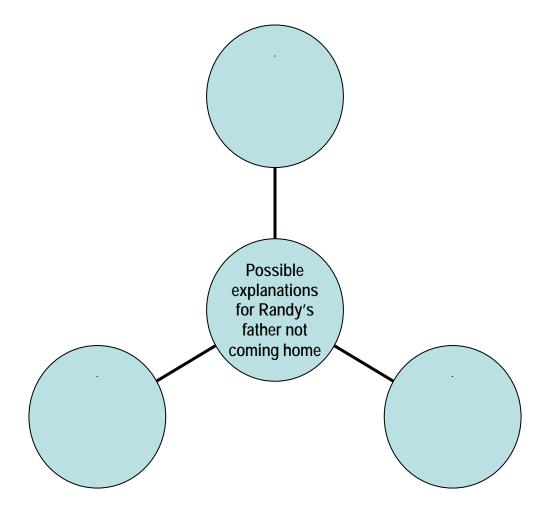
My headline

Double Dutch Seventeen

Name	Date
------	------

Discussion:

1. Brainstorm some possible explanations for Randy's father not coming home.



2.	Do you think Randy did the right thing by telling Bomani?	Why or why not?

Double Dutch Test on Chapters Nine - Seventeen

Nam	e	Date
1.	Rand	dy is worried about
		the cat's diet
		his English grade
		paying bills
		Delia's test
	G.	
2.	Rand	dy's dad is a
		teacher
	b.	bill collector
	c.	coach
	d.	truck driver
3.	Rand	dy has a pet
	a.	cat
	b.	. dog
	c.	fish
	d.	hamster
4.		y of the students are upset when they learn that the school will
		hire a school resource officer
		send home parent letters
		serve broccoli for lunch each day
	d.	install metal detectors
5.	The	main setting of the novel is
	a.	a middle school in Cincinnati
	b.	a YMCA in Cincinnati
	c.	a middle school in New York
	d.	a YMCA in New York
6.	Yola	anda and her friends are sure that the Tollivers will beat her when she
	a.	giggles behind their backs
	b.	gets lipstick on one of the Tolliver twins' hand
	c.	asks them to call her
	d.	refuses to do their homework

7. Delia	and her friends are working on a project for the novel
a.	To Kill a Mockingbird
b.	Of Mice and Men
с.	The Jungle Book
d.	The Lord of the Flies
	eir project, Delia's group starts a "rumor" that are
	ling the school.
	bugs
	Martians
	birds
d.	soldiers
9. While	e the Tollivers are presenting their dreaded/fearful project, a tornado hits the
schoo	d. What type of irony is used when this happens?
a.	dramatic irony
b.	situational irony
c.	verbal irony
d.	none of these
tornadoe would be	oes can be very <u>capricious</u> ," Miss Benson explained. "I remember lots of es coming through here over the years – even when I was a kid. Some houses e destroyed, while others were untouched. (page 118)
	l on the passage above, the word capricious means unpredictable
	reliable
	unchanging
	strong
11 Who	saved Yolanda from the building rubble?
	Randy
	the Tollivers
	the fireman
	Miss Benson
.	
	the school has to be closed, Delia is excited that
	she will not have to be around the Tollivers
	she will be able to redo her video project
	the state proficiency test has been postponed
d.	she will get to spend more time with Randy and Yolanda

"Do you think she's okay, Randy?" Delia asked. Even though they were sitting very close together, Delia felt cold and clammy. "I'm too scared to move, but I feel like I oughta be over there looking for her." (Page 121)

13. What is Delia's conflict in this passage?

- a. She is nervous about being around Randy.
- b. She is scared of the Tollivers.
- c. She is worried about Yolanda.
- d. She is afraid that Miss Benson will find out her secret.

Delia thought her heart would explode in her chest. Oh, my God, she whispered in prayer, please don't let Yo Yo be dead. Please. She couldn't move for a moment, but Mrs. Pepper screamed, "My baby!" and ran past Delia and Randy to her daughter.

14. What is the tone in this passage?

- a. frantic
- b. melancholy
- c. humorous
- d. lighthearted

"Mom, let him answer. You're talkin' as fast as those winds were blowing!" Yolanda interrupted.

15. What type of figurative language is used in this passage?

- a. simile
- b. metaphor
- c. personification
- d. idiom

Double Dutch Test on Chapters Nine – Seventeen Answer Key

Number	Answer
1	С
2	D
3	Α
4	D
5	В
6	В
7	D
8	В
9	В
10	Α
11	В
12	С
13	С
14	Α
15	Α

Double Dutch Nineteen

Name	Date
Predict what you think the flyer says al what you think it says.	bout Randy's father by sketching one and writing

Double Dutch Twenty

Name	Date
Predictions	edictions about the following situations.
1. What do you predict wil	ll happen with Randy and his father?
2. What do you predict wil	ll happen with Tabu and Titan?
3. What do you predict wil	ll happen with the Double Dutch tournament?
4. What do you predict wil	ll happen with Delia and her inability to read?

Double Dutch Twenty-One

Date_____

Name

Writing Opportunity Create a comic strip for this chapter. Use this sheet to help you plan it. Draw pictures of the main events in this chapter, and use captions to help describe the action. Think of scenes and actions that occur, the characters that are present, the landscape and props, and make sure you pay attention to Sharon Draper's imagery as you draw each scene. You may not need all of the boxes on this page.			

Comic Strip Rubric

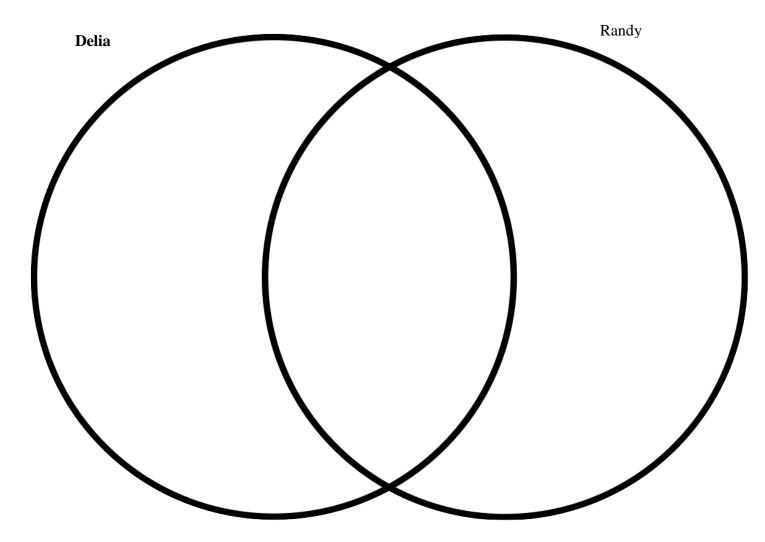
Name:	Date:
11ame.	Date:

Criteria	Possible Points	Points Earned
Scene selection:	15	
Includes all of the most important events from		
the chapter		
Captions:	35	
Captions are clearly related to both the scenes		
drawn and to the important events from the		
chapter. The captions are well written with few		
spelling, punctuation or grammar errors.		
Characters:	25	
Main characters from the chapter are included		
and their actions and dialogue in the comic strip		
match those from the chapter.		
Background illustrations:	25	
The illustrations are directly related to the		
imaginary provided by the author and help the		
reader understand the scene.		
TOTAL	100	

Double Dutch Twenty-Two

Name	Date

Compare and contrast Delia and Randy at this point in the book. Use the Venn diagram.



...He ran out suddenly, leaving Delia sitting alone on the bleachers, listening to the echoes of all the victories and defeats that gym had witnessed – including her own.

This could be called a break-through chapter. Make a list below of all of the "victories and defeats" that the gym witnessed.

Victories	Defeats	

Double Dutch Twenty-Three

	•
Name	Date

The dash (-) is sometimes used to emphasize a point or to set off an an abrupt break in thought.

Sharon Draper uses the dash throughout this novel.

Let's take a look at how and when Draper uses the dash in chapter twenty-three.

Complete the following chart by copying the sentences that have dashes and analyzing them.

Page #	Sentence	Purpose for dash
168	Delia thought, I guess she's right – there IS no	To emphasize how Delia feels
	tomorrow. I'm dumb as a rock, and I always will be!	about herself
170		
172		
470		
173		

Use the following chart to analyze the figurative language in this chapter. In the box labeled "My own", write your own sentence using this type of figurative language.

Passage	Type of Figurative	What is being	My own
	Language	compared	
The words did their			
usual dance of			
disobedience (169)			
They both laughed,			
the awful tension of			
the evening flickering			
away like the candle			
that the waiter			
extinguished as he			
brought the bill (173)			

Double Dutch Twenty-Four

Name	Date
Discussion 1. How did Randy identify his	dad?
2. What happened to Randy's	dad?
Predict What do you think will happen be	etween Randy and Delia?
	. Create a power-point presentation or a brochure/ ng problem and what it is like to have dyslexia. Use this n in your research.
	Facts about Dyslexia

Double Dutch Twenty-Five

Name	Date	
Remember, theme is a lesson that you learn about life. There is another direct theme stated in this chapter. One of the characters speaks it. Find this theme, and then explain how this theme is true for the characters in this novel and how it is true in life in general.		
Stated Theme	Page #	
How this theme is true for th	e main characters in this novel.	
How this thoma is t	rue for life in general.	
How this theme is t	i de for me m general.	

Double Dutch Character Analysis

	Character		Τ
Character	Traits	Round/flat	Static/dynamic
Delia			
Yolanda			
Randy			
Tabu			
Titan			
Miss Benson			
Bomani			
Charlene			

Double Dutch Final Test

Name	Date

- Which statement best expresses Delia's attitude toward the proficiency test?
 - a. There is no excuse for not passing the test.
 - b. Passing the grade should not be based on a proficiency test.
 - c. Instead of avoiding testing, people should learn from it.
 - d. If you cannot pass the proficiency test, you are too stupid to be on the Double Dutch team.
- 2. Which of the following best describes Randy's attitude toward his father throughout the book?
 - a. critical and hateful
 - b. obedient and submissive
 - c. admiring yet doubtful
 - d. disrespectful yet understanding
- 3. Which of the following is the best overall tone of this novel?
 - a. factual and formal
 - b. profound and serious
 - c. lighthearted and touching
 - d. sarcastic and stern
 - e. resentful and angry
- 4. Which of the following would **not** be a theme for this novel?
 - a. Everything is not always as it seems.
 - b. Everything changes, and yet somehow things remain constant.
 - c. Everyone needs friends.
 - d. Beauty is only skin deep.
- 5. After leaving school on the day of the tornado, Randy goes home with ______.
 - a. Bomani
 - b. Yolanda
 - c. The Tollivers
 - d. Delia
- 6. In the novel, the use of the third-person omniscient point of view allows the author to
 - a. share only Delia's inner thoughts and feelings.
 - b. concentrate on creating unusual characters.
 - c. share what many of the characters are thinking and feeling.
 - d. describe the story's setting in vivid details.

- 7. It is ironic that Titan saves Yolanda. What type of irony is this?
 - a. verbal irony
 - b. dramatic irony
 - c. situational irony
 - d. all of the above
- 8. Tabu and Titan both have a crush on _____
 - a. Misty
 - b. Charlene
 - c. Yolanda
 - d. Delia
- 9. Which of the following best describes Yolanda?
 - a. athletic and determined
 - b. playful and energetic
 - c. smart and fun-loving
 - d. all of the above
- 10. Which of the following describes an internal conflict from the novel?
 - a. A tornado hits the school.
 - b. Delia struggles with what to do about her reading problem.
 - c. Delia argues with Randy.
 - d. None of these
- 11. Why didn't Delia immediately tell Randy about the flyer she found with the picture of his father on it?
 - a. She was not sure that it was Randy's father.
 - b. She thought the flyer was a scam.
 - c. She thought Randy's father was in trouble with the police, and she didn't want to upset Randy.
 - d. She wanted to play a trick on Randy.
- 12. Which of the following creates irony when the tornado hits the school?
 - a. There are two tornadoes.
 - b. The tornadoes hit during the Tolliver twins' presentation.
 - c. Both a and c
 - d. None of these
- 13. How do Delia and Yolanda most likely view the Tolliver twins at the end of the novel?
 - a. as two angry bullies
 - b. as two people who enjoy hurting others
 - c. as two people who just want to be accepted for who they are
 - d. as two of the best jump rope competitors around

a. b. c.	end of the novel, the reader can conclude that Delia will fail the proficiency test win first place every year in the Double Dutch contest teach the Tollivers how to jump rope receive help with reading
a. b. c.	ain reason Delia enjoys doing class projects is because she enjoys writing so much. she can make up for not doing well on tests she likes working with her classmates she is an excellent artist
a. b. c.	cares very much about the well-being of her students thinks it's fun to watch students pick on each other picks favorites among her students is very critical and mean
a. b. c.	nal scene between Randy and Delia suggests that Randy will continue to be mad at Delia Randy has forgiven Delia, but he will never be her friend again Randy and Delia will remain close friends Randy will move away
a. b. c.	ovel deals with all of the following issues except hiding the truth victories and defeats importance of friendship race and religion
a. b. c.	of the following characters helped Randy the most when he needed money? Mr. Clifford Miss Benson Bomani Yolanda
a. b.	happened to Randy's father? He was beaten to death. He was arrested and had to spend four months in jail. He was beat up and taken to a hospital.

S&T Publications, LLC ©2008

d. He moved to another town to avoid Randy.

Double Dutch Final Test Answer Key

1	В
2	С
3	С
4	D
5	Α
6	C
7	C
8	C
9	D
10	В
11	C
12	C
13	C
14	D
15	В
16	Α
17	С
18	D
19	Α
20	С

Double Dutch

Writing Prompts that can be assigned after reading Double Dutch

- Create a readers' theater script about Randy reuniting with his father.
- Which character do you admire most in *Double Dutch*? Explain your choice.
- Many of the characters in this novel had secrets. Write about a time when you had to "tell one of your own secrets" to do the right thing or to overcome something.
- Randy survived on his own without anyone to take care of him for a long time. Write an essay describing how you would survive if you were forced to live on your own.
- Compare one of the characters in *Double Dutch* to another character in another book.
- Compare and contrast yourself and one of the characters in *Double Dutch*.
- An <u>epilog</u> is a short final chapter of a story that discusses what happens after the main action of the story is finished. Write an epilog for *Double Dutch*.
 Tell what you would have happen to the main characters after the story ends.

Double DutchBook Review

Name:	Date:
My overall opinion of the b o This was an excellent o This book was pretty o This was just an OK o This book was not gr	t book. r interesting. book.
Explain your opinion. Why specific details to support y	do you feel this way about the book? Make sure you use your opinion.
I think	would enjoy this book because

If you enjoyed this teaching unit, visit our website: www.elacoreplans.com

We have tons of resources for ELA teachers including <u>novel units</u>, <u>short story lessons</u>, <u>writing activities</u>, and <u>Common-Core bell ringer activities</u>. You can print free samples from all of these online teaching materials!

Happy Teaching! ☺ ELA Core Plans S&T Publications, LLC